UNDERSTANDING MARINE DEBRIS

GAMES & ACTIVITIES FOR KIDS OF ALL AGES









- 1 Identifying the Problem What is Marine Debris?
- 2 Picture Crossword Types of Marine Debris
- 3 Marine Debris Word Find Tons of Trash!
- 4 Coloring Activity

 Go Fish!
- 5 I Spy Debris

 Mangrove Cleanup


- 6 Debris Match Up What Do We Find?
- 7 Coloring Activity

 Beach Cleanup
- 8 Secret Code

 Be a Debris Detective!
- 9 Debris Disposal Maze Where Should You Toss It?
- 10 Answer Key

For more great activities, information, and what you can do to prevent marine debris visit

http://marinedebris.noaa.gov/



What is Marine Debris?

Take a look at the pictures below. Circle the items which you believe **ARE NOT** types of marine debris or ocean trash.







When you have finished, write down what the non-circled pictures have in common. Can you guess what "Marine Debris" is? (Answers on page 10).

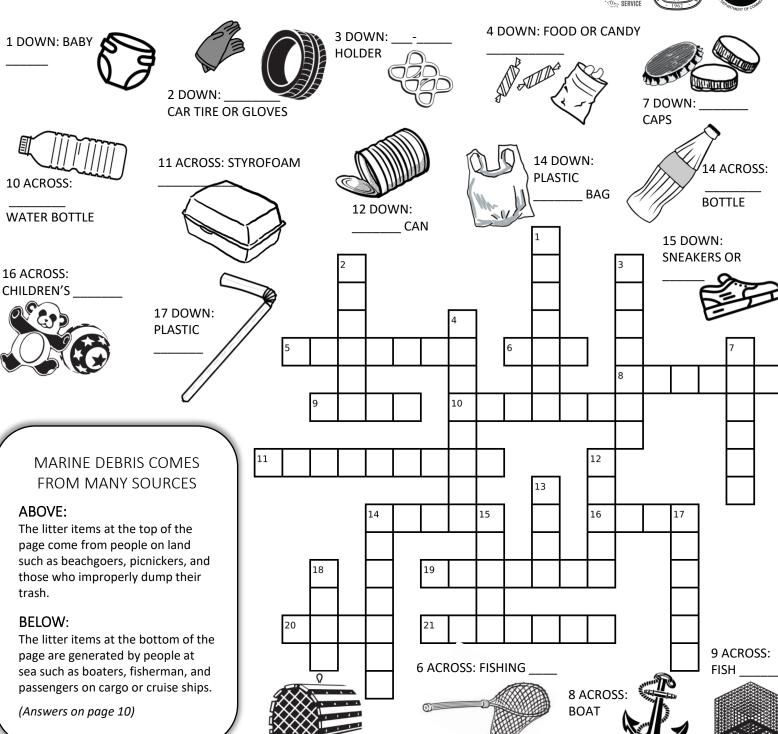


Types of Marine Debris











13 DOWN: **FISHING**

18 DOWN: **FLOAT** OR

TRAP

19 ACROSS: **GEAR**

20 ACROSS: KNOTTED


21 ACROSS:

Tons of Trash!









Litter comes from many sources, from boats on the water to beachgoers and fisherman along the shore. Even litter from your house can make it into the ocean if it's not disposed of correctly! Hidden below are just some of the marine debris that litter our oceans. See if you can find them all!

U R В Α Z Q U L Ν Н Χ Μ Ν ١ 0 R G Z Ρ Ε Q Ν Ε S ٧ Ζ C Τ G L 0 ٧ Ζ Н Q M ı D L W Ε M R Q R L Κ C F Υ F C Ζ U W Ε L Κ Ε Ε Α Q D Ν ٧ Ζ Ρ F Α L Ν J Ρ C S Т C F S Υ S K J ١ M U 0 D W Υ Т C D U W R 0 Т Н ٧ Ρ S Ν L G Ζ M Τ ı 0 0 В Α S Q Ε Ε Α 0 M M Ζ 0 Ε S Н Ε Α Q G Υ C R Ρ Ν 0 L U В Ν 1 M Ν Н M G C Υ Ε ı Χ S Ε Χ C N S R Ρ Χ C D Ν Ν Μ U L Q Ν L L Ε C C F Q Κ Τ Ν 0 Υ Τ ٧ R В I ı 0 ٧ ٧ Α W 0 W Н Ρ F Τ G Z F ı Υ Υ Q Z G Ρ S R R Ι I Α D J В Н Ν R R M Ε Т Α L C Α P Υ M Z C G G I В 0 U Υ Ε Т R Т Α Т R G J Ι ı S W U В Χ C G Ρ Н Υ 0 R 0 Н Ν Ι Н Α Ρ Т Т Ρ Ρ В S Ζ ٧ Ζ U В U ٧ Υ D 0 C ٧ G Ν Н Q Α M Τ S Τ Ε Τ Τ Ζ Χ C S Τ Α C В U В 0 Н Ν Н D Α R W Ν Ε P S Ε F R ٧ Ρ M ٧ Q G Ν J J В L Κ M F D G Α Ε R В Τ ٧ R Α F D J G 0 C R Α Ρ Q J Χ Α Α U L Α L R W S Т Ρ Τ P 0 В Ε R Τ R Α U ٧ C 0 G Q 0 Τ G Χ Н Υ U Q S D J Ρ Ρ 0 Υ J В R Z L W Κ Ε Χ K ı Α T W U Т Ε S S F C G В R D U Ε S Τ S Κ Ν ı L U R Ν Ν Χ D Α Ε F Ι S 1 Ν G Ν Ε T F W Ρ J Τ Т T C G Н В Τ Н S C Т S G D Р Α S Т В 0 Т Ε ٧ Χ Q U Κ Κ ν Н L 1 L Τ C Ε S Υ В Q C Ρ C Ε T Τ Ε F Τ Χ R K G Α R M C Τ S C Х В Ε Υ Τ Ν Υ R Α S Н 0 D Α K Α Α Т Α Ν F S Т F Χ U U R U Ν G L Α В 0 Τ L Ε C Ζ Ζ L D Α G Ε G R U Ν R Α U Κ Υ 0 L U G U Μ J Υ Α N W ı Υ Т Ρ J 0 D Q Q C В В Υ Ν W Q L Ε Н Ν Α Ε

These hidden words are found horizontally, vertically, and diagonally. (Answers on page 10).

BALLOON BUCKET BUOY CAR PART CIGARETTE **CUP**

DIAPER FISHING NET FISHING LINE **FLOAT** FOAM CONTAINER

FOOD WRAPPER

GLASS BOTTLE GLOVE LID

LOBSTER TRAP LUMBER METAL CAP

PLASTIC BAG PLASTIC BOTTLE PLASTIC CAP

SHOE

PLASTIC PACKAGING ROPE

SODA CAN **STRAW TINY TRASH** TIRE


TOY UTENSIL

Go Fish!









Mangrove Cleanup







5 plastic water bottles, Answers on page 10)

2 foam food containers (



3 plastic bags




5 plastic straws

Oh no! These mangroves sure are a mess! Help me clean them up by circling all the debris hidden in this picture.

DID YOU KNOW? The debris you see in this picture represent debris that volunteers have picked up in mangroves at the St. Thomas East End Reserve during the 2018 & 2019 Annual Great Mangrove Cleanup Events!

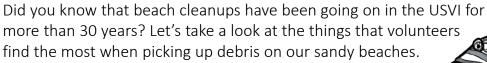
TOP ITEMS FOUND IN MANGROVES

- 1) 2370 Plastic Bottles
- 2) 1133 Plastic Pieces (represented by straws; these would be too small to see in a photo like this!)
- 668 Foam Packages or Pieces




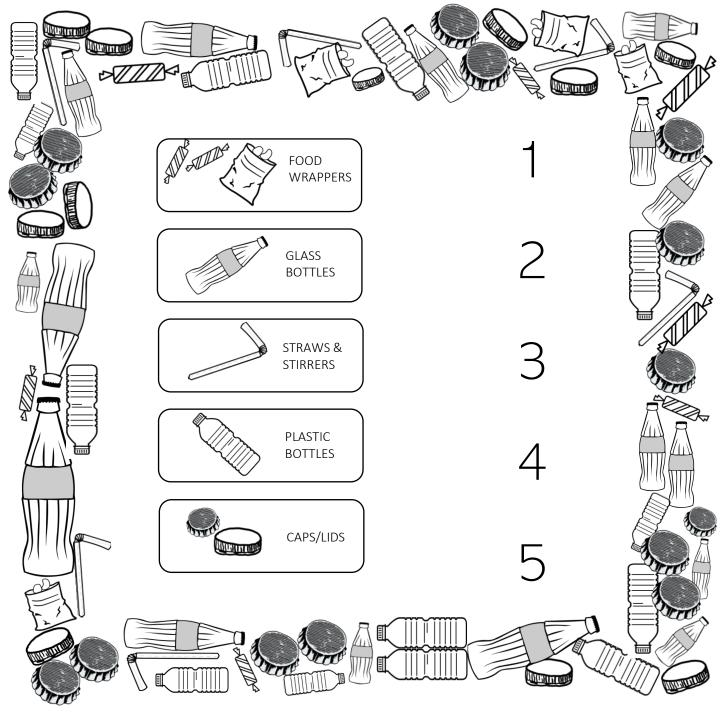
For more great activities, information, and what you can do to prevent marine debris visit http://marinedebris.noad.gov

What Do We Find?



Listed below are the 5 most commonly found items from past beach cleanups. Match up each debris item with its rank by drawing a line between matching pairs (ex: 1 = item found most often, 5 = item found least often). HINT: count the items in the picture frame for a clue. (Answers on page 10).





Be a Debris Detective!

There are 4 easy things you can do to help flight marine debris. We call them the "4 Rs:"

- 1 Refuse As mush as possible, say "no thanks" to items that are made of or packaged in plastic, and reach for ones that are reusable!
- 2 Reduce If you have to use plastic, try to cut back on the amount.
- 3 Reuse We have to get creative! Whenever you can, find ways to recycle and reuse your trash with new purposes. When things break, try to repair them before tossing them out.
- 4 React If you see debris, clean it up! Remind others to practice these four Rs.

Unlock the secret message below for one example of how you can fight marine debris. (*Answer on page 10*).
















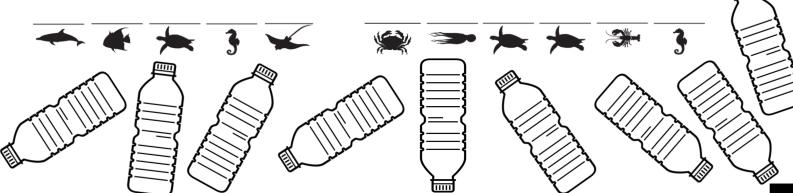












Where Should You Toss It?









things to throw away. But did you know that not all trash needs to end up in the dumpster? You can dispose of some items in different ways, and by doing so, you can help to send less trash to the landfills, which means, less trash in our ocean! Help me solve the maze below to find out alternate ways to toss you trash.



You can use a glass crusher to break up used glass bottles into sand. The sand can then be used to fill sandbags that your family can use during hurricane season.



The Virgin Islands Marine Advisory Service (VIMAS) has a glass crusher on STT, and plans to expand to STX and STJ. You can contact howard.forbes@live.uvi.edu to learn how you can recycle your glass bottles.



To cut down on your waste headed to the landfill, you can work with your family to create a compost bin where you can turn your carboard and food scraps into rich soil for your plants.











Identifying the Problem (Page 1)

Coconut, Egg Shells, Seaweed, Seashells. All Marine debris items come from people! Marine Debris is any solid man-made object discarded, disposed of, or abandoned into the marine environment.

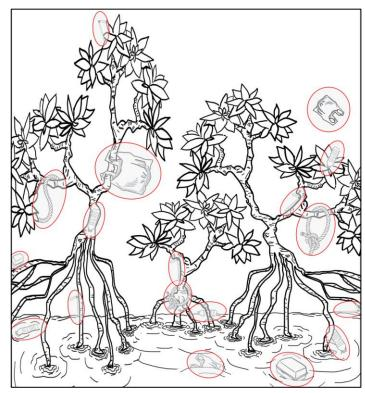
Picture Crossword (Page 2)



Word Find (Page 3)



I Spy Debris (Page 5)



Debris Match Up (Page 6)

1= Caps/Lids, 2= Glass Bottles, 3= Plastic Bottles, 4= Food Wrappers, 5= Straws & Stirrers

Secret Code (Page 8)

Always try to bring a reusable water bottle.